

Tirzepatide

About



Tirzepatide is a next-generation peptide that enhances weight loss, improves blood sugar control, and supports metabolic health by activating dual pathways that regulate appetite and insulin sensitivity.

Benefits

- Improves insulin sensitivity
- Enhances weight loss
- Reduces blood sugar levels
- Anti inflammatory
- Increases metabolic rate



Duration

3 months

What's Included

- (6) 27-30G subg needles
- (1) 5 or 10 mL syringe

Phase 1 (6 weeks):

- Dosing for phase 1 vial
 - Pull 0.25mL (25cc) dose into a syringe and administer, (subcutaneous injection) once a week, for four weeks
 - On week 5 Pull 0.5mL (50 cc) dose into a syringe and administer, (subcutaneous injection) once a week for 2 weeks

Phase 2 (6 weeks):

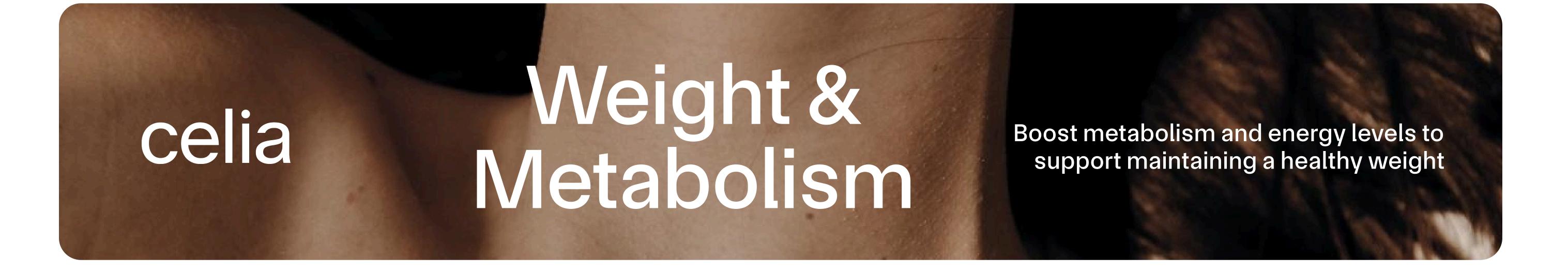
- Dosing for Phase 2 Vial:
 - Pull 0.5mL (50cc) dose into a syringe and administer, subcutaneous injection

- (1) 25G needle with syringe
- (1) 10mL Saline

- Once a week for 2 weeks. If weight loss plateaus titrate to 5 mg dose below
- Pull 1 mL (100cc) dose into a syringe and administer, subcutaneous injection once a week for 4 weeks
- After week 12 you will continue on to Phase Three Tirzepatide.







Tirzepatide

Mechanism of Action

Dual Mechanism of Action:

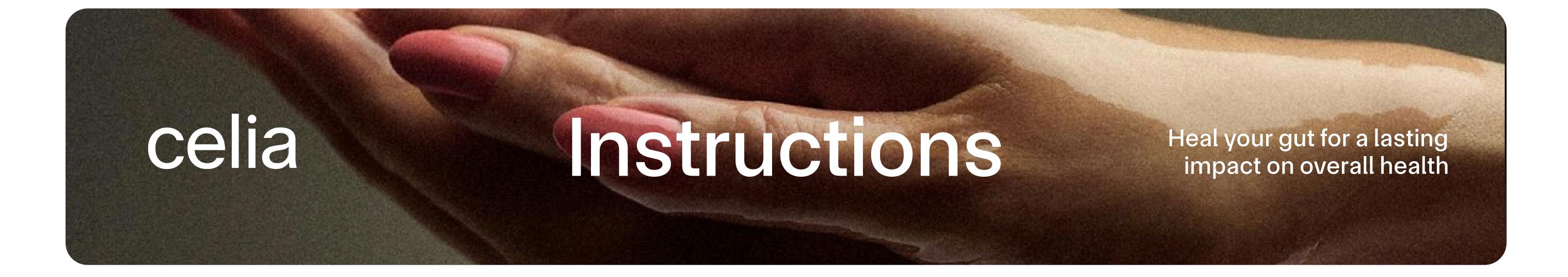
- GLP-1 Receptor Activation: Enhances insulin secretion, suppresses glucagon release, slows gastric emptying, and promotes satiety.
- GIP Receptor Activation: Further amplifies insulin response and may improve lipid metabolism.

Therapeutic Benefits:

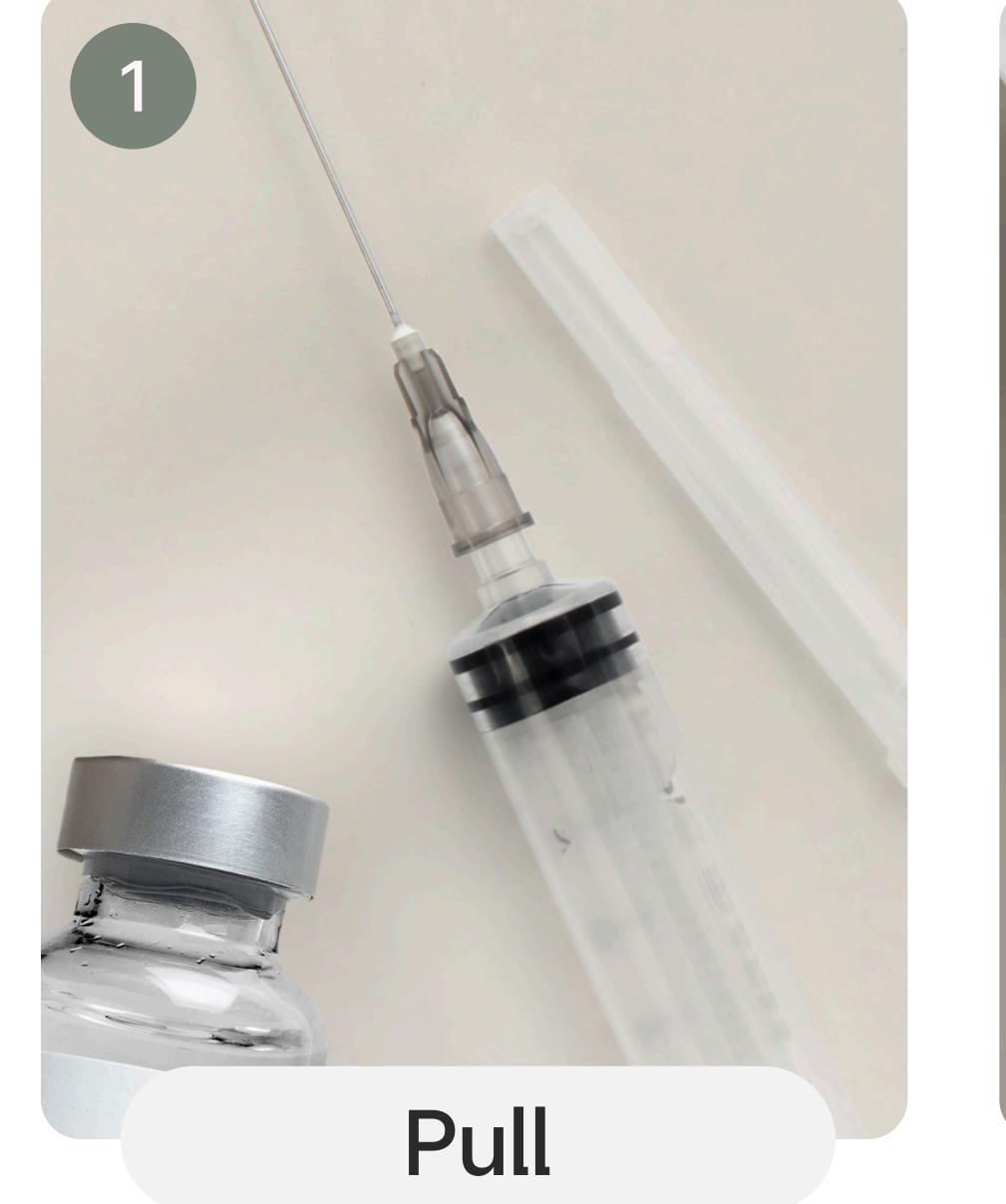
- Effective in reducing blood glucose levels.
- Promotes significant weight loss by suppressing appetite and enhancing energy expenditure.







Tirzepatide Reconstitution Phase 1













Using the large syringe from your administration kit, pull air into the syringe first to about 0.50mL (50cc), then plunge syringe all the way back into vile. Then pull out 5mL Saline Solution to fill the syringe. It may take a few repetitions to load your syringe with the full 5mL with no air pockets. Once you've loaded your syringe, inject the Saline into your Tirzepatide vile on its side to not damage the bonds of the product. **Do not shake.** Allow the solution to sit for at least 5 minutes before dosing. Clean both your injection area and the product top before dosing. Pull 0.50mL (50cc) of the Tirzepatide and Saline mixture into the small syringe from your kit. Inject subcutaneously into abdomen (at least 3 inches from belly button) or thigh once per week. Repeat dose for 4 weeks. On week, increase dose to 0.75mL once a week for 2 weeks.



